

terminal 7x9.5mm

L, N: AC

⊕ :

**HS-100W** 

-V:DC

+V:DC

CASE:P15-4	159×98×38mm		

AC input voltage range 85-132VAC/170-264VAC 47-63Hz 240-370VDC

Input current 2.4A/115V 1.2A/230V

AC inrush current Cold-start current 18A/115V 36A/230V

Leakage current <3mA/240VAC

DC adjustable range ±10% rated output voltage

Over load protection 105-150% hiccup mode, auto-recovery

Over-voltage protection 115-135%

Setup rise lold up time 200ms 50ms 20ms

2001110 201110 201110

I/P-O/P: 1.5KVAC 1minute I/P-FG: 1.5KVAC 1minute O/P-O/P: 0.5KVAC 1minute

Working temperature -10 ~ +60 .20%-90% RH

Weight/packing 0.45kg.45pcs/20.25kg

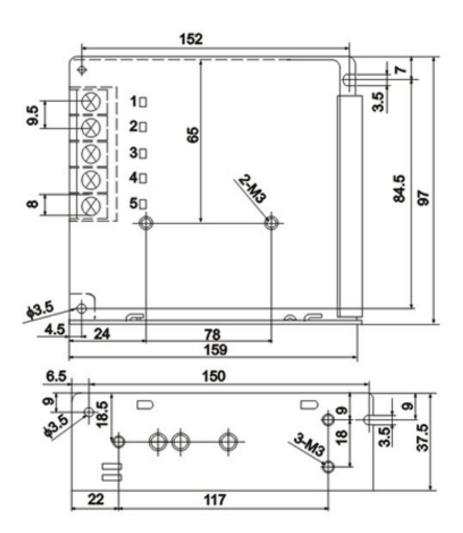
type	Output	Error	Range	Efficiency
HS-100-5	5V, 0-20A	±2%	100mV	78%
HS-100-12	12V, 0-8.5A	±1%	100mV	81%
HS-100-15	15V , 0-6.7A	±1%	100mV	81%
HS-100-24	24V, 0-4.5A	±1%	100mV	84%
HS-100-27	27V, 0-3.7A	±1%	100mV	84%
HS-100-48	48V , 0-2A	±1%	100mV	84%

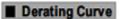
## NOTE:

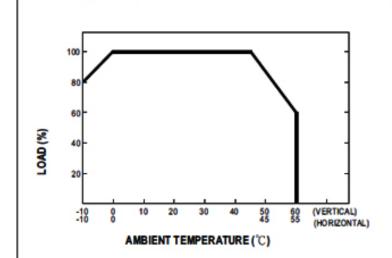
Withstand voltage

- 1. All parameters NOT specially mentioned are measured at 230VAC input, rated load and 25 of ambient temperature.
- 2. Ripple & noise are measured at 20MHz of bandwidth by using a 12" twisted pairwire terminated with a 0.1uf & 47uf parallel capacitor.
- 3. Tolerance: includes set up tolerance, line regulation and load regulation.
- 4. The power supply is considered a component which will be installed into a final equipment. The final equipment must be re-confirmed that it still meets EMC directives.
- 5. If the power supply is short-circuited under no load, it will recover automatically when short-circuit is removed.

## ■ Mechanical Specification







## ■ Static Characteristics (24V)

